

### NPIEN OHANA NIGHT APRIL 24TH, 2024

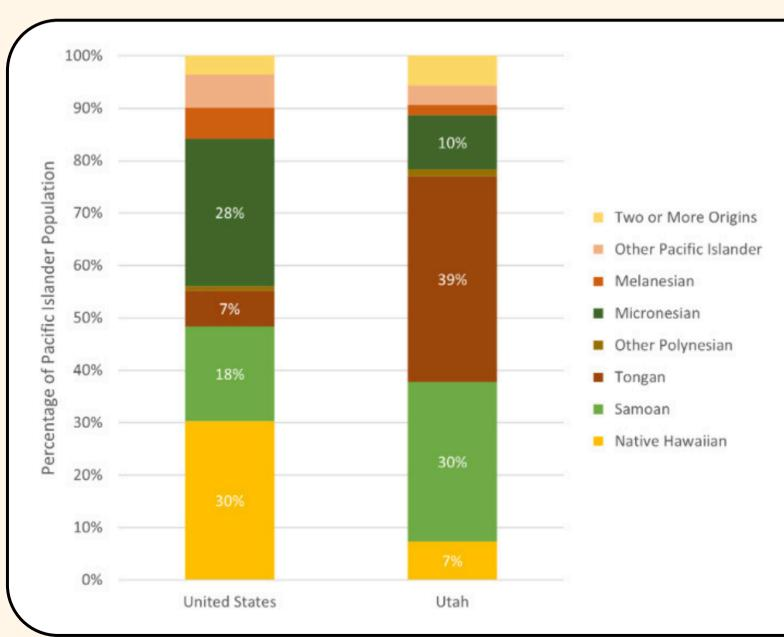
#### MISSION STATMENT

WE ARE A PACIFIC ISLANDER NON-PROFIT EDUCATION ORGANIZATION THAT SERVES THE PACIFIC ISLANDER COMMUNITY. ALTHOUGH OUR PARTICULAR FOCUS IS ON PACIFIC ISLANDER STUDENTS, WE WILL HELP ANY STUDENT OR COMMUNITY PURSUE THEIR EDUCATIONAL GOALS.

#### RECAP

- DATA
- WAYS TO SUPPORT
- RESOURCES
- CURRICULUM FOR POP
- MENTORSHIP PROGRAM

### PACIFIC ISLANDERS POPULATION



The ethnic origins of Utah's Pacific Islanders differ from Pacific Islanders nationwide. In the most recent data, Utah's Pacific Islanders described themselves as...

39% Tongan

30% Samoan

10% Micronesian

7% Native Hawaiian, and 2% Fijian.

4% identified as Other Pacific Islanders and 6% selected two or more origins.

While Samoan and Tongan Utahns composed 69% of Utah's Pacific Islanders, only a quarter of Pacific Islanders nationally fell into these two groups.

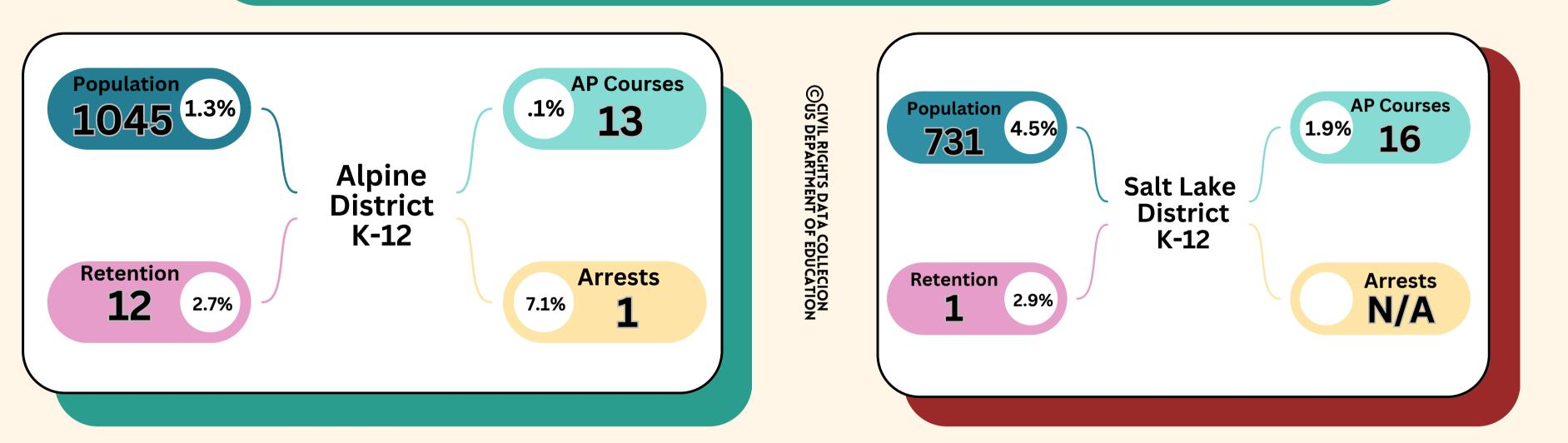
Pacific Islanders nationwide were much more likely than their Utah peers to identify as Native Hawaiian or Micronesian.

These estimates do not include residents of U.S. island areas such as Guam or American Samoa.

### UTAH SCHOOL DISTRICTS

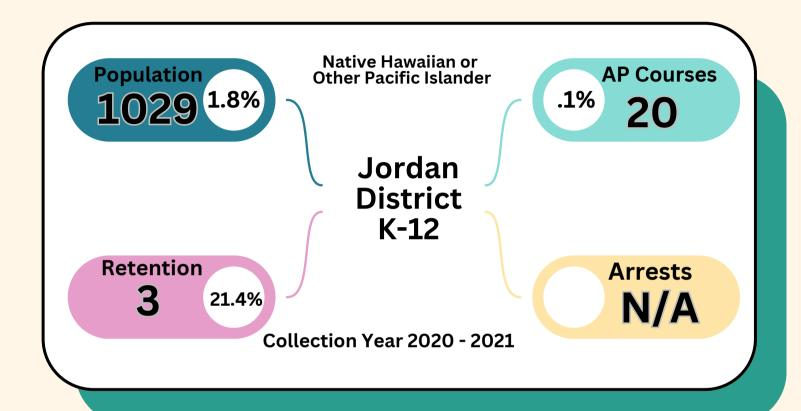
- ALPINE LONE PEAK, OREM, SKYRIDGE
- CANYONS ALTA, HILLCREST, JORDAN
- GRANITE GRANGER, KERNS, TAYLORSVILLE
- JORDAN BINGHAM, WEST JORDAN
- NEBO SPRINGVILLE
- SALT LAKE WEST

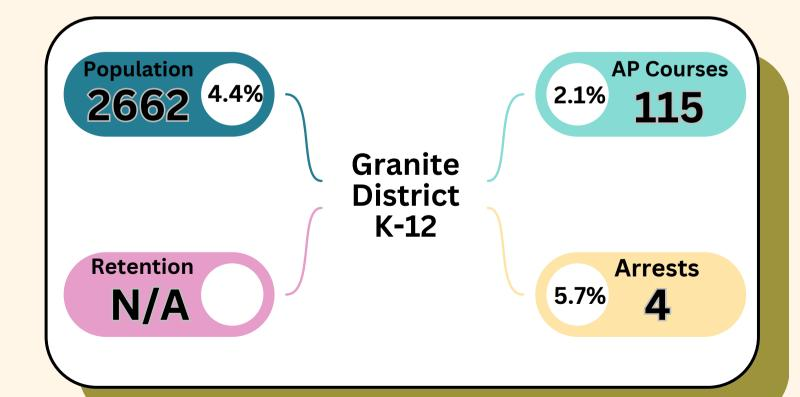
# NATIVE HAWAIIAN OR OTHER PACIFIC ISLANDER COLLECTION YEAR 2020 - 2021

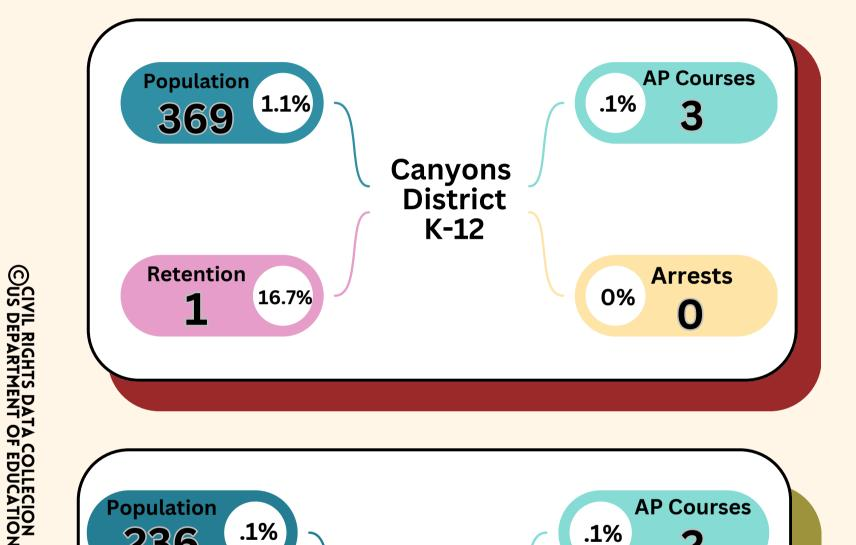


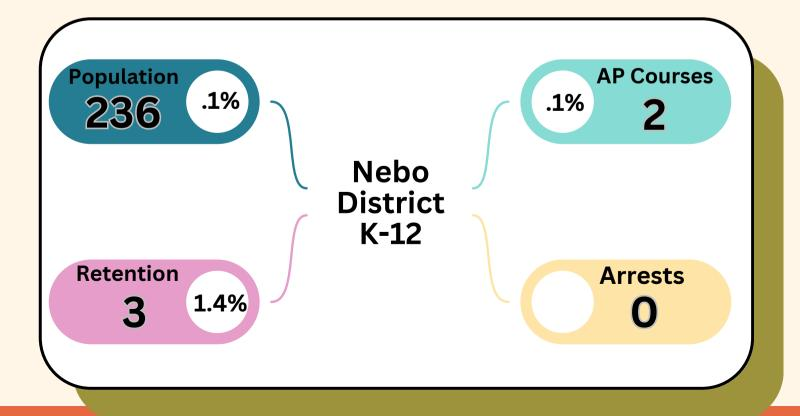
The numbers reflect the Native Hawaiian or Other Pacific Islanders in the following districts listed.

## NATIVE HAWAIIAN OR OTHER PACIFIC ISLANDER COLLECTION YEAR 2020 - 2021

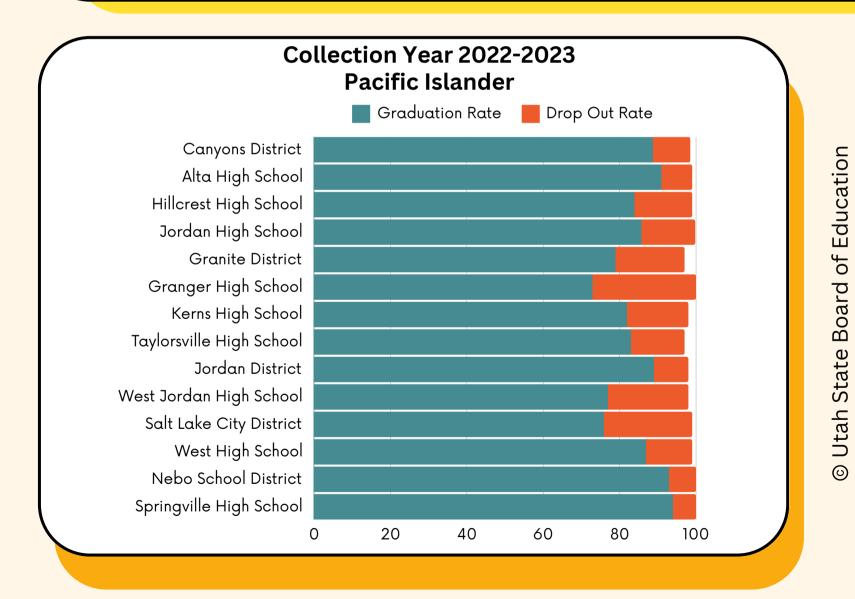


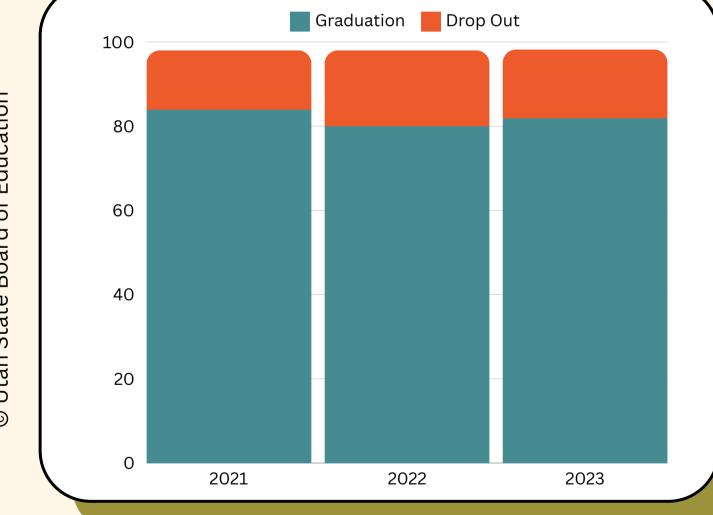






### GRADUATION RATES VS DROP OUT RATES





# WHAT ARE COLLEGE GRADUATION RATES AMONG PACIFIC ISLANDERS?

Pacific Islanders graduate from college at lower rates than the national average. Among adults ages 25 and up, one in four (25%) Pacific Islanders have a bachelor's degree, compared to the nationwide rate of 35%.

Graduation rates also vary across ethnic groups. Chamorro-Americans are most likely to receive a college degree, with 32% having received bachelor's degree, although this is still below the national average.

## Less than one in five Samoan Americans receive a bachelor's degree.

Percentage of population 25 and up that has received a bachelor's degree by Pacific Islander ethnic group, 2021



In the US, Native Hawaiians are the largest Pacific Islander ethnic group, followed by Samoans and Chamorros (descendants of the indigenous people of Guam.)

Figures include those those who identify as Pacific Islander in combination with another race. The US Census Bureau only provides data on the largest Pacific Islander ethnic groups in the US.

Source: US Census Bureau

**USAFACTS**